

BeautiControl Transition to Youngevity Business Center Login FAQ

1. Do I still have access to my former BeautiControl account?

No. Now that your team data is in the Youngevity system, access to team member and customer information, as well as ordering history, genealogy, monthly volume totals, commissions, and much more can be found in your new Youngevity Business Center.

2. How do I login to my new Youngevity account?

Access the temporary username and password to your new back office with the "lookup tool" by clicking this link:

https://ygy1.com/acquisitions/beauticontrol/account-lookup.php

3. How do I use the "lookup tool"?

- In the ID/Rep Number field enter your former BeautiControl ID number. If you don't remember your former ID number request a lookup by sending an email to: beauticontrolinfo@youngevity.com
- In the password field, enter the first 3 letters of your first name and the first 3 letters of your last name (all lowercase) <u>plus</u> your BeautiControl ID number.

Example ID / Rep Number: 112233

Example Password: mikbat112233

WELCOME!

WE LOOK FORWARD TO WORKING WITH YOU!

Please enter your BeautiControl ID and new password below to obtain your new Youngevity ID and Username.

Use your BeautiControl ID number. You will receive a new Youngevity ID number after. Password: First 3 letters of your first name and the first 3 letters of your last name (all lowercase), plus your BeautiControl ID number.
First 3 letters of your first name and the first 3 letters of your last name (all lowercase), plus your
Example: If your name is "John Smith" and your ID # is 123456. Your password is: johsmi123456

WELCOME BEAUTICONTROL DISTRIBUTORS!

Welcome to the team! As you may already know, in addition to Dr. Wallach's 90forLife™ mission and Healthy Body Challenge, Youngevity is actually a growing family of companies and brands.

Currently we have over 20 brands and 500 products that can meet your family's needs. Fortunately, as a Youngevity Distributor, you have access to all of these brands and their wide variety of products.

Best of all, you will enjoy wholesale pricing and can earn a profit on all products sold- across all companies worldwidel

We want to help you reach your goals and urge you to use our proven, simple system. The following resources will help you get started on the right track:

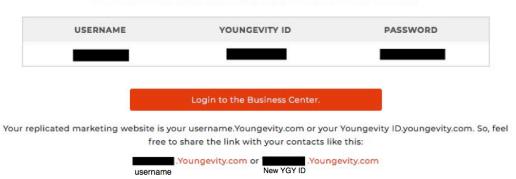
- 1. Watch the Youngevity Betterment video.
- 2. Don't forget about our 3 For Free promotion so that you can earn FREE product each month!Visit
- 3. Visit and subscribe to our Vimeo channel so that you can view all of our marketing and education videos, plus so that you can be updated when any new ones are added. Visit the Youngevity Vimeo Channel.
- Are you on Facebook? Like our Facebook page to stay in touch and chat with our community of Youngevity associates worldwide. Youngevity Facebook
- 5. Please click here for complete schedule of Youngevity Product and Opportunity Conference Calls
- 6. For New Team Member Orientation, Click here.
- 4. What do I do once I see my new username, Youngevity ID, and password?

 Once you enter the required information in the lookup tool your new Youngevity username and password will display

YOU ARE OFFICIALLY ENROLLED AS A YOUNGEVITY ASSOCIATE.

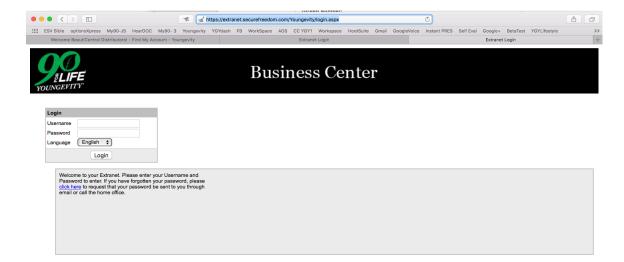
Below are some links to get you started. There is a lot of information below so please save this information for future reference. Enjoy!

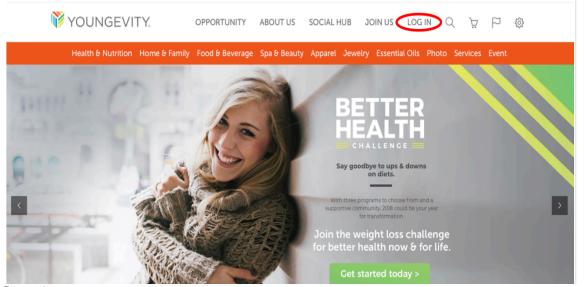
You can now login to your business center using the following information:



- Make sure to write down your new username, Youngevity ID, and password, then click "Login to the Business Center" to access your back office
- For convenient access to the back office create a desktop shortcut or bookmark to the Business Center login page

https://extranet.securefreedom.com/Youngevity/login.aspx

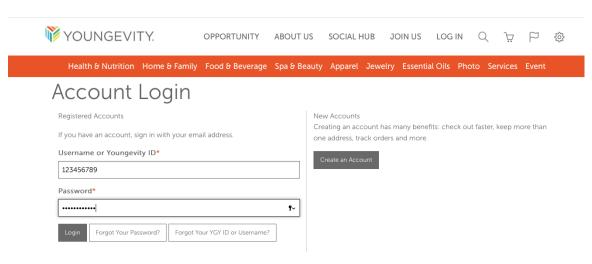




Step 1

5. You can also access your Business Center by clicking LOGIN from the https://youngevity.com website

(See steps 1 and 2 on this page)



Step 2

6. How do I set up an Autoship, enroll Preferred Customers, and place personal orders?

 Additional FAQ instructions on each of these topics can be accessed in the Communication Archive on beauticontrol.com

https://beauticontrol.com/communication-archive/